

华夏基金(香港)有限公司

As of 30 Aug 2024

37/F, Bank of China Tower, 1 Garden Road, Hong Kong

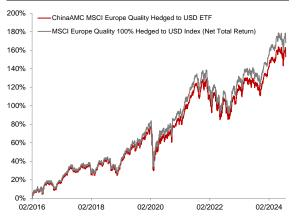
Investment involves risks, including the loss of principle. Past performance is not indicative of future results. Before investing in the ChinaAMC MSCI Europe Quality Hedged to USD ETF (the "Fund"), investor should refer to The fund aims to provide investment results that, before fees and expenses, closely correspond to the performance of the MSCI Europe Quality 100% Hedged to USD Index.

- The Fund concentrates its investment in European securities and is subject to concentration risk as a result of tracking the performance of a single geographical region (Europe). It is likely to be more volatile than a broad
- based fund as it is more susceptible to fluctuations in value resulting from adverse conditions in Europe. The Fund invests in currency forward contracts for hedging purposes. While this approach is designed to minimise the impact of currency fluctuations on the Fund's returns, there are associated risks involved including costs of hedging, derivative and OTC transactions risks.
- The value of securities in the Fund's portfolio may change on days when investors will not be able to purchase or sell units of the Fund as European stock exchanges will be open when units of the Fund are not priced. The units of the Fund may trade at a substantial premium or discount to their NAV.
- The Fund is subject to tracking error risks due to factors such as fees and expenses, cost of hedging and the representative sampling strategy that may be adopted by the Manager

Investment Objective

ChinaAMC MSCI Europe Quality Hedged to USD ETF aims to provide investment results that, before fees and expenses, closely correspond to the performance of the MSCI Europe Quality 100% Hedged to USD Index.

▲ Fund Performance¹



▲ Fund Information²

Manager	China Asset Management (Hong Kong) Limited
Investment Delegate	Mackenzie Financial Corporation – Canada (external delegation)
Trustee	State Street Trust (HK) Limited
Total Expense Ratio ³	0.50% p.a.
Base Currency	HKD
Index	MSCI Europe Quality 100% Hedged to USD Index
Bloomberg Index Ticker	M1CXBMEQ Index
Total Net Asset	HKD 102.98 million
NAV per Unit ⁴	HKD 18.7230
Distribution Frequency ⁷	Semi-annually
Exchange Listing	The Stock Exchange of Hong Kong Limited - Main Board
ETF Website	https://www.chinaamc.com.hk/product/chinaamc-msci-europe-quality-hedged-to-usd-etf-3165-hk/

Secondary Market Trading Information

	HKD Counter
Commencement of Dealing	18-Feb-2016
Stock Code	3165
Trading Currency	HKD
Trading Board Lot Size	200 Units
Bloomberg Fund Ticker	3165 HK Equity
ISIN Code	HK0000281003
SEDOL	BYSY2T4

Latest Fund Distribution⁷

	Ex-Dividend Date	Distribution (HKD)
124	03-Apr-2024	0.04
4,807	05-Oct-2023	0.25
2.40	03-Apr-2023	0.04

▲ Cumulative Return¹

Fund Characteristics Number of Securities Index Market Cap (US \$B) Portfolio Yield (%) 6

	1-Month	3-Month	6-Month	1-Year	3-Year	5-Year 5
ChinaAMC MSCI Europe Quality Hedged to USD ETF ¹	+2.43%	+1.99%	+6.60%	+17.35%	+18.45%	+66.91%
MSCI Europe Quality 100% Hedged to USD Index (Net Total Return)	+2.61%	+2.38%	+7.21%	+18.97%	+20.25%	+72.88%

▲ Yearly Return¹

	2019	2020	2021	2022	2023	2024YTD
ChinaAMC MSCI Europe Quality Hedged to USD ETF ¹	+33.46%	+7.45%	+25.31%	-11.47%	+16.22%	+11.94%
MSCI Europe Quality 100% Hedged to USD Index (Net Total Return)	+34.91%	+8.59%	+25.59%	-11.16%	+16.74%	+12.75%

¹ Past performance information is not indicative of future performance. Investors may not get back the full amount invested. The computation basis of the performance is based on NAV-To-NAV, with dividend reinvested. Since 28 May 2021, the Manager of the Fund changed from BMO Global Asset Management (Asia) Limited to China Asset Management (Hong Kong) Limited and the investment management function of the Fund has been delegated to Mackenzie Financial Corporation. The performance of the Fund prior to 28 May 2021 was achieved under circumstances that no longer apply.

² Please refer to the Fund's prospectus for further details (including fees).

³ Total expense ratio is based on expenses for the year ended 31 December 2023, which include management fee, trust fee, etc. It does not represent tracking error

4 The latest NAV per Unit is available on the Manager's website at https://www.chinaamc.com.hk/zh-hant/product/chinaamc-msci-europe-quality-hedged-to-usd-etf-3165-hk/

⁵ Calculated since Feburary 12, 2016, the first offical NAV date of the fund.

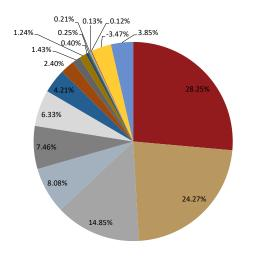
⁶ Weighted average of the sum of the trailing 12-month gross dividends for each equity holding divided by the total market value of the equity holdings.

⁷ The Manager intends to distribute income to unitholders at least semi-annually (usually in March and September of each year). There is no guarantee of regular distribution payments, or the amount being distributed. There is no current intention to make distribution out of capital or effectively out of capital.

Source: China Asset Management (Hong Kong) Limited and Bloomberg unless specified otherwise

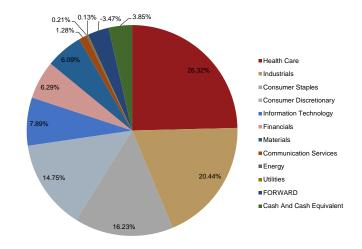


▲ Geographic Allocation



Switzerland United Kingdom ■ France Netherlands ■ Denmark Sweder Germany Italy Spain Finland Norway Ireland Belgium Austria Portugal FORWARD Cash and Cash Equivalent

▲ Sector Allocation



▲ Top 10 Holdings

Security Name	Weight
ROCHE HOLDING AG GENUSSCHEIN COMMON STOCK	5.99%
ASTRAZENECA PLC COMMON STOCK USD.25	5.32%
NOVARTIS AG REG COMMON STOCK CHF.49	5.29%
NOVO NORDISK A/S B COMMON STOCK DKK.1	4.94%
NESTLE SA REG COMMON STOCK CHF.1	4.90%
ASML HOLDING NV COMMON STOCK EUR.09	4.65%
LVMH MOET HENNESSY LOUIS VUI COMMON STOCK EUR.	4.27%
UNILEVER PLC COMMON STOCK GBP.00031111	3.83%
SCHNEIDER ELECTRIC SE COMMON STOCK EUR4.0	2.56%
L OREAL COMMON STOCK EUR.2	2.40%

A Participating Dealers

BNP Paribas DBS Vickers (Hong Kong) Limited Goldman Sachs (Asia) Securities Limited Haitong International Securities Company Limited Huatai Financial Holdings (Hong Kong) Limited Korea Investment & Securities Asia Limited Merrill Lynch Far East Limited

Mirae Asset Securities (HK) Limited Phillip Securities (Hong Kong) Limited Yue Xiu Securities Company Limited

Market Makers

China Merchants Securities (HK) Co., Limited

Note:Please refer to the Hong Kong Exchange and Clearing Limited website at www.hkex.com.hk for the latest lists of Market Makers

China Asset Management (Hong Kong) Limited

Founded in 2008, China Asset Management (Hong Kong) Limited ("ChinaAMC (HK)") is a wholly-owned subsidiary of China Asset Management Company Limited and stands as one of the top Chinese fund management firms in Hong Kong. As a China-focused market leader, the company has amassed an impressive performance history in both active and passive investments over the past 15 years. Boasting robust expertise in a variety of asset classes, such as Greater China equities, Asian and global fixed income, and money markets, ChinaAMC (HK) adopts a global outlook to build a versatile platform catering to institutional and retail investors in the region and worldwide, all while envisioning "Beyond China Expert".

Customer Hotline: (852) 3406 8686	Website: www.chinaamc.com.hk	Email: hkfund_services@chinaamc.com

Risk Warning

Investment involves risks. The price of the Fund's units may go up as well as down. Past performance is not indicative of future performance, future return is not guaranteed and a loss of your original capital may occur. This material does not constitute an offer or solicitation of any transaction in any securities or collective investment schemes, nor does it constitute any investment advice. This document is provided for information purposes only and shall not be relied upon for making any investment advices. The ave reasonable belief that such information or data is accurate, complete and up to the date as indicated; China Asset Management (Hong Kong) Limited accepts responsibility for accurately reproducing such data and information but makes no warranty or representation as to the completeness and accuracy of data and information sourced from such unaffiliated third parties. You should read the Fund's offering documents for further details, including risk factors. If necessary, you should seek independent professional advice. This material has been prepared and issued by China Asset Management (Hong Kong) Limited. This material has not been reviewed by the Securities and Futures Commission.

Index Disclaime

The funds or securities referred to herein are not sponsored, endorsed, or promoted by MSCI, and MSCI bears no liability with respect to any such funds or securities or any index on which such funds or securities are based. The ChinaAMC Global ETF Series II Prospectus contains a more detailed description of the limited relationship MSCI has with China Asset Management (Hong Kong) Limited ("ChinaAMC (HK)") and any related funds